# HOLLAND SERIES<sup>™</sup> NON-STOCK





### INTERLOCKING CONCRETE PAVEMENT SYSTEM (ICP)

#### DURABLE FLEXIBLE PAVEMENT SYSTEM -

STYLE	CODE	DIMENSIONS	CUBES
Double Holland™ 8" x 8" *NOT SOLD BY THE BAND	4DH	200mm x 200mm x 60mm Approximate 7 <sup>7</sup> /s" x 7 <sup>7</sup> /s" x 2 <sup>3</sup> /s" (PSF = 2.25 stones @ 28#)	94 SF 2632# (216 pcs)
Holland Stone Square™ 12" x 12" *NOT SOLD BY THE BAND	4HQ	300mm x 300mm x 60mm Approximate 117/8" x 117/8" x 2³/8" (PSF = 1 Stone @ 28#)	112 SF 3136# (112 pcs)
Holland II™ 4" x 8" *NOT SOLD BY THE BAND		100mm x 200mm 4HT - 94 SF 4HT8 -   Approximate 37/s" x 77/s" 60mm 2632# 80mm   (PSF = 4.5 stones @ 28#) Height (432 pcs) Height	
Holland Stone <sup>™</sup> - 70mm 4" x 8" *NOT SOLD BY THE BAND	4H7	100mm x 200mm x 70mm Approximate 3 <sup>7</sup> /s" x 7 <sup>7</sup> /s" x 2 <sup>3</sup> /4" (PSF = 4.5 stones @ 32.5#)	80 SF 2600# (360 pcs)

### BENEFITS OF ICP -

- Flexible system, does not crack or heave in cold climates
- Easier maintenance to the pavement and utilities underneath
- Achieve endless design possibilities with different shapes, textures, colors and laying patterns
- Use pavers to delineate lines and spaces to eliminate the need to maintain paint
- Suitable for a range of applications: plazas, walkways, driveways, roads, etc.
- Borgert pavers are made with granite, creating a dense, resistant wearing course



borgertproducts.com 800.622.4952 MAIN OFFICE: 8646 Ridgewood Road | P.O. Box 39 | St. Joseph, MN 56374 | PHONE 320.363.4671 | FAX 320.363.8516 CHICAGO, IL: 326 Butterfield Road | North Aurora, IL 60542 MADISON, WI: 6402 Loftus Road | Madison, WI 53532 PERMANENT OUTDOOR DISPLAY: MN State Fair Grounds | East Side of Underwood St. | Between Lee & Randall Avenues 0184020

# HOLLAND SERIES<sup>™</sup> NON-STOCK





# INTERLOCKING CONCRETE PAVEMENT SYSTEM (ICP)

#### **COMPOSITION & MANUFACTURE -**

#### **Typical Cross Section of Concrete Paving Stone**



Edge restraint detail provided based on application.

#### > Borgert Pavers

Bedding Sand 1" Thick (ASTM C33)

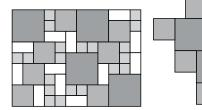
#### Compacted Aggregate Base Class 2 or Class 5

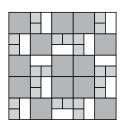
(Thickness depends on soil condition and application) Prior to screeding the bedding sand, the base surface tolerance must not exceed +/-1/4 in.(+/-6mm) over a 10gt. (3m) straight edge.

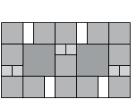
Compacted Soil Subgrade

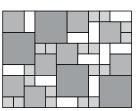
- Pavers exceed industry standards: 8,000 psi 5% absorption
- Meets or exceeds ASTM C-936 and freeze-thaw testing per section 8 of ASTM C-67
- Manufactured with type A aggregates
- Associated with a range of LEED credits
- ADA Compliant


Written detailed specification information is available, call or visit our website at borgertproducts.com.

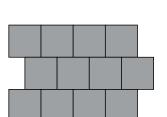





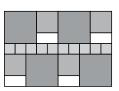


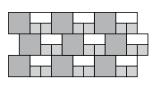












## LAYING PATTERNS